

# TACOCONTROL FLOWMETER

# FLOW INDICATOR



# **ADVANTAGES**

- The flow rate is displayed directly in l/min
- Accurate and quick indication of flow rates without additional measuring devices
- Low pressure loss
- Eurocone bore hole
- Can be installed in any position
- Compact design





# Direct indications of flows in hydraulic systems.

## DESCRIPTION

The FlowMeter offers an accurate and convenient indication of flow rates in heating -, ventilation -, air conditioning- and cooling systems. Due to the compact design of the FlowMeter, the installation of a flow rate indicator is possible, even at most limited space. The particular connection is suitable for a direct and economic fit to components with eurocone adaptors. Installed on heating manifolds or on a valve, the FlowMeter forms an economical extension of the function with big benefits.

For example, each throttle valve in addition with a FlowMeter turns into a multi function valve for the balancing and the indication of flow rates.

With the FlowMeter, any qualified fitter can read the appropriate flow rate easily on site, without any additional measuring device or special training

## **INSTALLATION POSITION**

The valve can be installed in a horizontal, vertical or inclined position. Care should be taken in order to ensure that the arrow is pointing in the direction of the flow

Noise can be avoided by installing a short calming section in front of the flow meter.

#### OPERATION

The flow measurement is based on the principle of a baffle float with countersprings.

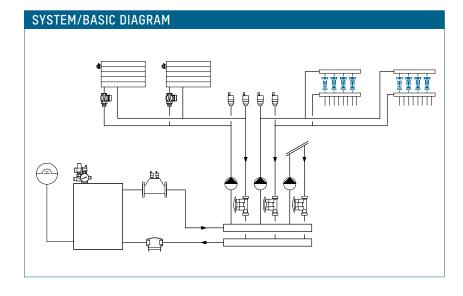
The flow rate is displayed on a calibrated scale by an integrated flowmeter.

The reading position is the bottom line of the baffle float.

## **BUILDING CATEGORIES**

For pipe installations in heating and cooling area:

- Apartment blocks, housing estates, multiple dwelling units
- Residential care facilities and hospitals
- Administration and service buildings
- Hotels and restaurants, industrial kitchens
- School buildings and sports facilities
- Commercial and industrial buildings



# TACOCONTROL FLOWMETER | FLOW INDICATOR

## SPECIFICATION TEXT

See www.taconova.com

## **TECHNICAL DATA**

## General

- Operating temperature T<sub>0 max</sub>: 100 °C (for applications below 0°C, contact Taconova)
- Operating pressure  $P_{0 \text{ max}}$ : 10 bar
- Measuring accuracy: ±10% of the indicated value
- k<sub>vs</sub> value and measurement range see «Type overview»
- Thread G (cylindrical) to ISO 228
- 18 mm hole
- 3/4" euro cone acc. to EN 16313

#### Material

- Housing: brass
- Inside: stainless steel, brass, plastic
- Sight glass: heat- and impact resistant plastic
- Seals: EPDM

## Fluids

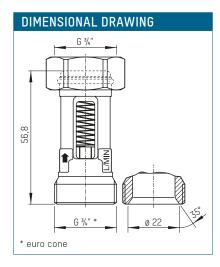
- Heating water (VDI 2035; SWKI BT 102-01; ÖNORM H 5195-1)
- Potable water (DIN 1988-200)
- Corrosion and antifreeze additives (glycol) up to 50% designed for heating systems (see document «Glycol correction curves»)

# **SERVICE**

• Clean only with water, avoid contact with chemicals

## APPROVALS / CERTIFICATES

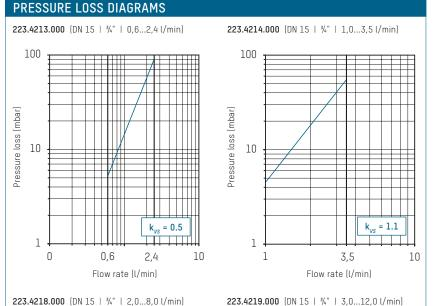
• Housing parts: DVGW (Confirmation of hygiene conformity), ACS




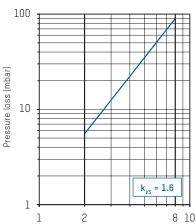
## TYPE OVERVIEW

TacoControl FlowMeter | Flow meter with direct indication

Order no.	DN	G×G	Measuring range	$k_{vs}$ (m <sup>3</sup> /h)
223.4213.000	15	3/4"×3/4"	0,6 - 2,4 (l/min)	0.5
223.4214.000	15	3/4"×3/4"	1,0 - 3,5 (l/min)	1.1
223.4218.000	15	3/4"×3/4"	2,0 - 8,0 (l/min)	1.6
223.4219.000	15	3/4"×3/4"	3,0 - 12,0 (l/min)	1.65







Flow rate (l/min)

